Created for Adam Hancock

RANGE ROVER

RANGE ROVER

RANGE ROVER AUTOBIOGRAPHY Ingenium 3.0 litre 6-cylinder 400HP Turbocharged Petrol MHEV (Automatic) All Wheel Drive





EXTERIOR



EXTERIOR FEATURES

COLOURS	Ostuni Pearl White	£0
WHEELS	22" Style 1073, Diamond Turned with Gloss Dark Grey contrast	£0
BRAKES	Black brake calipers	£0
SPARE WHEEL	Tyre Repair System	£0
ROOF COLOUR	Black contrast roof	£950
ROOF TYPE	Sliding panoramic roof	£0
VISUAL PACKS	Autobiography Exterior Pack	£0
HEADLIGHTS	Digital LED headlights with signature DRL and Image Projection	£0
GLASS	Privacy glass	£475
GLASS	Laminated front and rear side glass	£0

TOTAL £1,425













WHEELS ROOF C

ROOF COLOUR ROOF TYPE

VISUAL PACKS

HEADLIGHTS

INTERIOR




INTERIOR

INTERIOR FEATURES

TRIM STYLE	Perforated Semi-Aniline leather seats	£0
TRIM	Caraway perforated Semi-Aniline leather seats with Caraway interior	£0
SEAT FUNCTIONALITY	24-way heated and cooled, massage electric front seats with power recline heated and ventilated rear seats and heated third row seats	£0
INTERIOR UPGRADES	SV Bespoke Full Extended Leather Upgrade	£0
CONTROLS	Noble Chrome controls	£0
REAR SEAT ENTERTAINMENT	11.4" Rear Seat Entertainment	£3,700
HEADLINING	SV Bespoke Duo Tone Ebony/Caraway leather headlining	£0
FINISHERS	SV Bespoke Natural Brown Walnut veneer with Inlay	£0
CARPET COLOUR	Ebony carpet	£0
CARPET TYPE	SV Bespoke carpet mats	£0
STEERING WHEEL	SV Bespoke Gloss Wood and leather steering wheel	£0
AUDIO	Meridian™ Signature Sound System	£0
		TOTAL £3,700

INTERIOR













TRIM HEADLINING

CARPET COLOUR

CARPET TYPE

STEERING WHEEL

STANDARD FEATURES

GLASS

Solar attenuating windscreen Heated windscreen

TOWING

No Towing

PACKS

Non-Smoker's Pack

EXTERIOR FEATURES

Autobiography badge	Flush deployable door handles	Heated, electric, power fold door mirrors with approach lights and auto-dimming
Heated washer jets	Rain sensing windscreen wipers	Winter wiper park position
Animated Directional Indicators	Front fog lights	Automatic headlights
Automatic Headlight Levelling	Headlight power wash	LED tail lights
Electric windows with one-touch open/close and anti-trap	Heated rear window	Centre high-mounted stop light
Rear fog light(s)	Acoustic laminated windscreen	Engine Cover

WHEELS AND TYRES

Tyre Pressure Monitoring System (TPMS)

Locking wheel nuts

SEATING AND INTERIOR TRIM

Illuminated seat belt buckles

Heated steering wheel

Multi-function steering wheel

Electrically adjustable steering column

INTERIOR FEATURES

Illuminated metal treadplates with Autobiography script Cer

Centre console with storage and armrest

Cabin lighting

Bright metal pedals

Four-zone Climate Control

Air Quality Sensor

Cabin Air Purification Pro

Lockable glovebox with upper stowage

Easy Boot Loading

Twin-blade sunvisors with Illuminated vanity mirrors

 $\ \, \hbox{ Driver and passenger front seat armrests}$

Rear centre armrest

Front and rear grab handles

Front and rear cupholders

Loadspace cover

Luggage tie-downs in loadspace

Hook(s) in loadspace

Electric rear side window sunblinds

Loadspace light

INFOTAINMENT

13.1" Touchscreen	Pivi Pro	Digital Audio Broadcast (DAB) radio
Wireless Apple CarPlay®	Wireless Android Auto™	Interactive Driver Display
Head-up Display	Online Pack with Data Plan	Wi-Fi Enabled with Data Plan
Wireless device charging	USB socket(s)	12V power socket(s)
Voice control	All Terrain Info Centre	Remote
Bluetooth® connectivity	Bluetooth® streaming	

CONVENIENCE

ClearSight interior rear view mirror	Powered gesture tailgate	Keyless Entry	
Soft door close			

DRIVER ASSISTANCE

Emergency Braking	Blind Spot Assist	3D Surround Camera
Adaptive Cruise Control with Steering Assist	Driver Condition Response	Lane Keep Assist
Park Assist	Front and Rear Parking Aid	Rear Collision Monitor
Rear Traffic Monitor	Traffic Sign Recognition and Adaptive Speed Limiter	Occupant Protection Assist

CAPABILITY AND DYNAMICS

All Wheel Drive (AWD)	All Wheel Steering	8-speed Automatic Transmission
Terrain Response 2	All Terrain Progress Control (ATPC)	Electronic Air Suspension
Configurable Programs	Automatic Access Height	Open Differential with Torque Vectoring by Braking
Adaptive Dynamics	Hill Descent Control (HDC)	Hill Launch Assist
Dynamic Stability Control (DSC)	Electronic Traction Control (ETC)	Low traction launch
Roll Stability Control (RSC)	Cornering Brake Control (CBC)	Electric Power Assisted Steering (EPAS)
Gearshift paddles	Brake Hold	Electric Parking Brake (EPB)
Emergency Brake Assist	Anti-lock Braking System (ABS)	Electronic Brake-force Distribution (EBD)
Twin-speed transfer box (high/low range)	All Terrain Progress Control (ATPC)	

TOWING

Trailer Stability Assist (TSA)	Electrical towing preparation	Front and rear recovery eyes

SAFETY AND SECURITY

Secure Tracker Pro (12-month subscription)	Intrusion sensor	Side repeater indicators in mirror
Customer Configurable Autolock	Customer Configurable Single Point Entry	Power operated child locks
Rear ISOFIX	Front airbags, with passenger seat occupant detector	Front side airbags

TECHNICAL SPECIFICATIONS

ı)	F	P		n	P	М	Δ	N	CE
	_		\mathbf{r}	г,	u	П	IVI	~	ıv	\sim

Maximum speed mph (km/h)	150 (242)
Acceleration (secs) 0-60mph (0-100 km/h)	5.8 (6.1)

TOWING

Maximum vehicle and trailer combination	6,900
(GTW) (kg)	

POWERTRAIN

Capacity (cc)	2,997
Maximum power (HP/rpm)	400 / 5,500 - 6,500
Maximum torque (Nm/rpm)	550 / 2,000 - 5,000
Transmission	Automatic
Tank capacity (litres approx.)	90

ROOF CARRYING

Maximum roof load (including cross bars)	100
(kg)	

WEIGHTS

Unladen weight (EU) (kg)	2,616 △
Unladen weight (DIN) (kg)	2,541 ▲
Gross Vehicle Weight (GVW) (kg)	3,380

DIMENSIONS

Height (mm)	1,870
Length (mm)	3,197
Width with mirrors folded (mm)	2,047
Width with mirrors out (mm)	2,209
Front wheel track (mm)	1,700.3
Rear wheel track (mm)	1,702.3
Wheelbase (mm)	3,197

TOWING

Unbraked trailer (kg)	750
Maximum towing (kg)	3,500
Maximum coupling point (nose weight) (kg)	150

HEADROOM

Maximum front/rear headroom with	999 / 1,005.0 / 909 (third row)
panoramic roof (mm)	

LEGROOM		GROUND CLEARANCE - STANDARD	
Maximum front/rear legroom (mm)	1,014 / 1,027 / 864 (third row)	Ride height (mm)	219
		Approach Angle	26.1°
LOADSPACE CAPACITY		Departure Angle	24.5°
Height (mm)	845.8	Ramp Angle	20.1°
Width (mm)	1,255		
Width between arches (mm)	1,059.0	GROUND CLEARANCE - OFF ROAD	
Length behind first row (mm)	2,175.0	Ride height (mm)	294
Maximum loadspace volume behind first row - Dry (litres)	2,050\$	Approach Angle	34.7°**
Maximum loadspace volume behind first row - Wet (litres)	1,061.0◆	Departure Angle Ramp Angle	24.5°** 25.9°**
Length behind second row (mm)	1,286.0		
Maximum loadspace volume behind second row - Dry (litres)	857♦	WADING DEPTH	
Maximum loadspace volume behind second row - Wet (litres)	1,061.0◆	Maximum wading depth (mm)	900
Length behind third row (mm)	434	TURNING CIRCLE	
Maximum loadspace volume behind third row - Dry (litres)	212\$	Kerb-to-kerb (m)	11.54
Maximum loadspace volume behind third	312♦	Wall-to-wall (m)	11.96
row - Wet (litres)		Turns lock-to-lock (no. of turns)	2.78

WLTP FUEL ECONOMY

WLTP CO ₂ Emissions (from) (g/km)	228
WLTP Fuel Consumption (up to) (mpg)	28.0

PRICING

Pricing

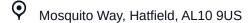
Base Cost	£127,035
Configured Options	£5,125
VEHICLE FIRST REGISTRATION FEE	£55
Vehicle Excise Duty	£2,220
Final Price	£134,435*

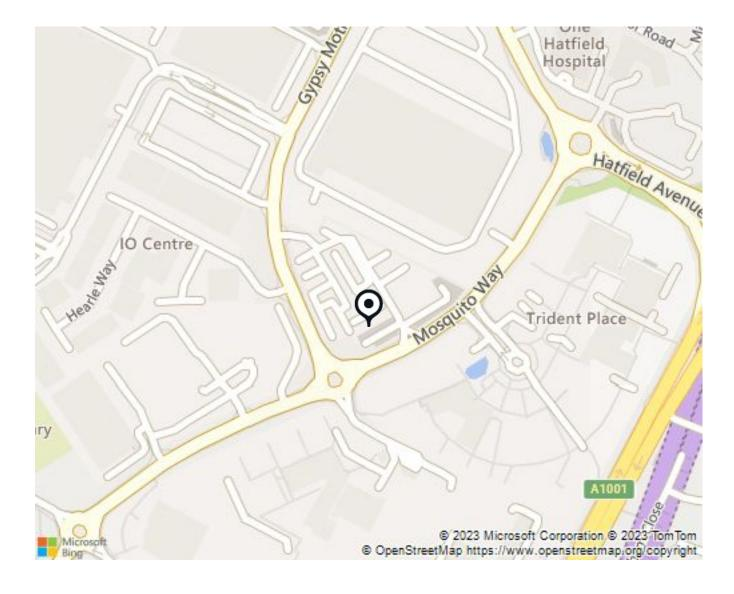
Based on the details you provided earlier here is your selected Land Rover retailer;

GRANGE LAND ROVER, HATFIELD



hatfieldlandroversales@grange.co.uk





††VIEW WLTP FIGURES

††The figures provided are as a result of official manufacturer's tests in accordance with EU legislation with a fully charged battery. For comparison purposes only. Real world figures may differ. CO₂, fuel economy, energy consumption and range figures may vary according to factors such as driving styles, environmental conditions, load, wheel fitment, accessories fitted, actual route and battery condition. Range figures are based upon production vehicle over a standardised route.

△ Includes a 75kg driver, full fluids and 90% fuel.

- ▲ Includes full fluids and 90% fuel.
- ♦Dry: Volume as measured with VDA-compliant solid blocks (200mm x 50mm x 100mm).
- ♦Wet: Volume as measured by simulating the loadspace filled with liquid.
- ‡With Dynamic Launch engaged.
- **With tow eye cover removed.
 - PRIVACY POLICY
 - TERMS AND CONDITIONS
 - CONTACT US
 - INTERNATIONAL STANDARDS
 - MARKET SELECTOR

© Jaguar Land Rover Limited 2023: Registered office: Abbey Road, Whitley, Coventry CV3 4LF. Registered in England No: 1672070

Important note on imagery & specification

The global shortage of semiconductors is currently affecting vehicle build specifications, option availability, and build timings. This is a very dynamic situation, and as a result imagery used within the website at present may not fully reflect current specifications for features, options, trim and colour schemes.

Please consult your Retailer who will be able to confirm any current restrictions with you in order to allow an informed choice.

Jaguar Land Rover Limited is constantly seeking ways to improve the specification, design and production of its vehicles, parts and accessories and alterations take place continually, and we reserve the right to change without notice. Some features may vary between optional and standard for different model years.

**Estimated lead time for deliveries. The information is our best advice at the time of publishing and is subject to change. Please contact your Retailer for the latest information.