

YOUR ROLLS-ROYCE

ROLLS-ROYCE MOTOR CARS



















Configuration for vehicle: Spectre

Model	
Spectre	
DE	
31/01/2024	
Packages	
Spectre Launch Package	ZA6
Lambswool Footmats	RA5
Coloured IP Inner Stitch (Colour: R1-Black)	LAL
Coloured Stitching (Colour: R1-Black)	LAS
Illuminated Treadplates - "Spectre"	RBT
Bespoke Interior - Module Editing	LLE
RR Monogram to all Headrests (Colour: R1-Black)	LAN
Exterior Style	
Main Exterior Colour (Colour: R32-Black Diamond)	LE1
23" 7 Spoke Fully Polished Wheel	RKG
No Coachline	Z9A
Exterior Options	
Illuminated Grille	RSL
Spirit of Ecstasy	Z9C
Interior Style	
Primary Interior Colour (Colour: MN-Mandarin)	LL1
Door Surround & Rear Waterfall (Colour: MN-Mandarin)	LM0
Door Pocket Surround _(Colour: MN-Mandarin)	LM1
Seatbelts _(Colour: TU-Slate)	LM8
Carpet & Floormats _(Colour: R1-Black)	LM9
Seat Main Body & Headrest Rear (Colour: MN-Mandarin)	LMA
Piano Black	RUE
Black Steering Wheel	Z9L
Interior Options	

Secondary Interior Colour (Colour: R1-Black)	LL2
Seat Lapel (Colour: MN-Mandarin)	LMB
Seat Inner (Colour: MN-Mandarin)	LMC
Seat Valance & Seat Backs (Colour: R1-Black)	LMD
Seat Upper & Door Armrests (Colour: MN-Mandarin)	LMF
Main Door _(Colour: MN-Mandarin)	LMK
Inner Door Pockets (Colour: R1-Black)	LML
Door Armrest Lower (Colour: R1-Black)	LMN
Centre Console (Colour: MN-Mandarin)	LMP
Centre Console Lids (Colour: R1-Black)	LMQ
IP Lower _(Colour: MN-Mandarin)	LMS
IP Top _(Colour: R1-Black)	LMT
IP Inner (Colour: MN-Mandarin)	LMU
Pillar Trims (Colour: R1-Black)	LMW
Headlining, Sunvisors & Grab Handles (Colour: R1-Black)	LMX
Rear Parcel Tray (Colour: R1-Black)	LMZ
Ventilated Massage Seats	4FM
Heated Passenger Surround	4HC
Coloured Instrument Dials (Colour: OG-Fire Opal Orange)	L1U
Dynamic Bespoke Clock	L1Z
Illuminated Fascia	L2U
Starlight Doors	L5L
Coloured Seat Piping (Colour: R1-Black)	LAP
Extended Piping (Colour: R1-Black)	LAT
Extended Leather Headliner	RAE
Universal Garage Door Opener	319

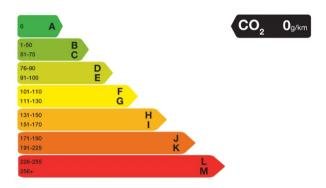
Shooting Star Headliner	RRS
Advanced Driver Assistance Systems	5AU
Language version German	851
German / On-Board Documentation	879
Rolls-Royce Bespoke Audio	RPE
Black Boot Trim	Z9D
Personalisation	
Signature Key (Colour: MN-Mandarin)	L0E
Other	
Black Diamond	WR32
Leather Mandarin	RAMN
AC Public Charging Cable (Mode 3)	4T2
Occasional Use Charging Cable	4T3
Acoustic Protection for Pedestrians	4U9
Parking Assistant Plus	5DN
DAB Tuner	654
Teleservices	6AE
RR Connected Apps	6AK
RR Connected Services 3	6C4
Apple CarPlay	6CP
Storage for Wireless Charging	6NX
Personal ESIM	6PA
COC Additional Equipment	8R3
Refrigerant	8R9
Active Protection for Pedestrians	8TF

Configuration for vehicle: Spectre



Fuel Efficiency

NEDC: -WLTP: Power consumption: 2.6-2.8 mi/kWh / 23.6-22.2 kWh/100km. Electric range 311-329 mi / 500-530 km. CO2 emissions 0 g/km. [1]



https://www.rolls-

roycemotorcars.com/content/dam/rrmc/marketUK/common/brochures/eutyre-information/spectre/EU_Tyre_Information_Spectre.pdf

Official data on power consumption and electric range is determined in accordance with the mandatory measurement procedure and is compliant with Regulation (EU) 715/2007 valid at the time of type approval. The figures shown consider optional equipment and the different size of wheels and tyres available on the selected model. Changes of the configuration can lead to changes of the values. For vehicles that have been type-tested after January 1st, 2021, the official information no longer exists according to the NEDC, but only according to the WLTP.

Values are based on the new WLTP measurement procedure. Only compare power consumption and electric range figures with other cars tested to the same technical procedures. These figures may not reflect real life driving results, which will depend upon a number of factors including the starting charge of the battery, accessories fitted (post-registration), variations in weather, driving styles and vehicle load. The fuel efficiency label and VED banding shown is based on the current UK classification for new vehicle registrations (effective April 2020). For emission data, labelling and guidelines relating to your local market please contact your nearest sales outlet or from the relevant government authority in your region.

Further information on official energy and fuel consumption and the

official specific CO2 emissions of new passenger cars can be found in the "Guide to Fuel Consumption, CO2 Emissions and Electricity Consumption of New Passenger Cars", which is available at all outlets free of charge and at http://carfueldata.direct.gov.uk/in the United Kingdom, http://www.dat.de/angebote/verlagsprodukte/leitfaden-kraftstoffverbrauch.html in Germany or your local government authority.